Appendix G Air Quality Monitoring Results

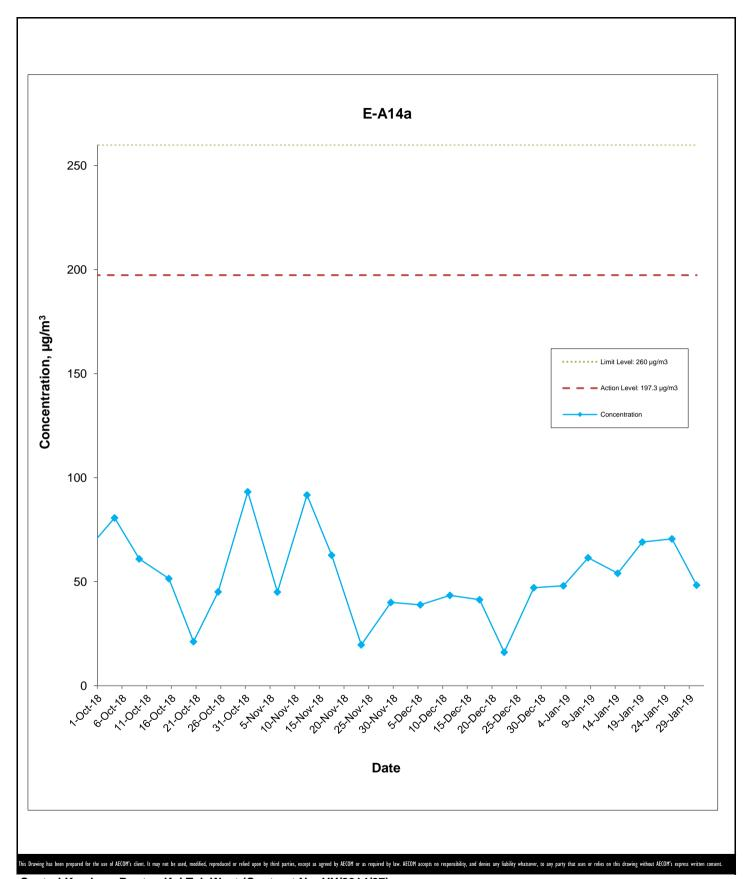
24-hour TSP Monitoring Results at Station E-A14a (Block B, Merit Industrial Centre)

| | Weather | Air | Atmospheric | Flow R | ate (m³/min.) | Av. flow | Total vol. | Filter W | eight (g) | Particulate | Elapse | e Time | Sampling | Conc. |
|-----------|-----------|------------|----------------|---------|---------------|----------|-------------------|----------|-----------|-------------|---------|---------|------------|---------|
| Date | Condition | Temp. (°C) | Pressure (hPa) | Initial | Final | (m³/min) | (m ³) | Initial | Final | weight(g) | Initial | Final | Time(hrs.) | (µg/m³) |
| 3-Jan-19 | Sunny | 16.2 | 1024.3 | 1.31 | 1.31 | 1.31 | 1892.2 | 2.6644 | 2.7553 | 0.0909 | 7482.32 | 7506.32 | 24.00 | 48.0 |
| 8-Jan-19 | Cloudy | 19.2 | 1021.3 | 1.31 | 1.31 | 1.31 | 1892.2 | 2.6567 | 2.7730 | 0.1163 | 7506.32 | 7530.32 | 24.00 | 61.5 |
| 14-Jan-19 | Sunny | 18.5 | 1018.8 | 1.31 | 1.31 | 1.31 | 1892.2 | 2.6471 | 2.7493 | 0.1022 | 7530.32 | 7554.32 | 24.00 | 54.0 |
| 19-Jan-19 | Fine | 18.8 | 1019.6 | 1.31 | 1.31 | 1.31 | 1892.2 | 2.6661 | 2.7967 | 0.1306 | 7554.32 | 7578.32 | 24.00 | 69.0 |
| 25-Jan-19 | Sunny | 18.7 | 1021.2 | 1.31 | 1.31 | 1.31 | 1892.2 | 2.6848 | 2.8183 | 0.1335 | 7578.32 | 7602.32 | 24.00 | 70.6 |
| 30-Jan-19 | Sunny | 25.0 | 1020.8 | 1.31 | 1.31 | 1.31 | 1892.2 | 2.6727 | 2.7642 | 0.0915 | 7602.32 | 7626.32 | 24.00 | 48.4 |
| | | | | | | | | | | | | | Average | 58.6 |
| | | | | | | | | | | | | | Minimum | 48.0 |
| | | | | | | | | | | | | | Maximum | 70.6 |

Appendix G Air Quality Monitoring Results

1-hour TSP Monitoring Results at Station E-A14a (Block B, Merit Industrial Centre)

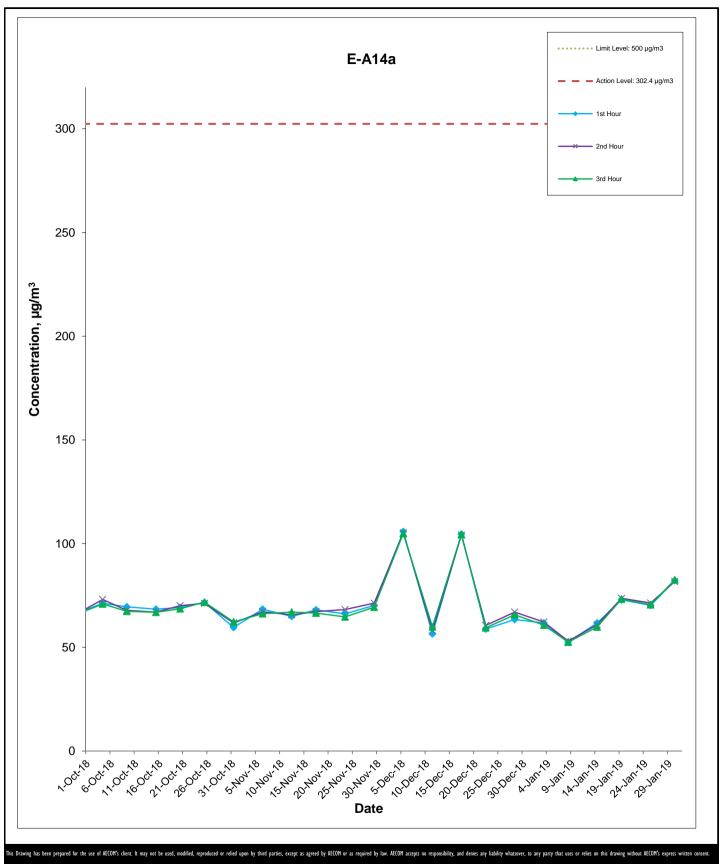
| | Start | | 1st Hour | 2nd Hour | 3rd Hour |
|-----------|---------|-----------|----------|----------|----------|
| | Time | Weather | Conc. | Conc. | Conc. |
| Date | (hh:mm) | Condition | (µg/m³) | (µg/m³) | (µg/m³) |
| 3-Jan-19 | 14:29 | Cloudy | 61.7 | 62.2 | 60.7 |
| 8-Jan-19 | 9:10 | Sunny | 52.6 | 53.0 | 52.5 |
| 14-Jan-19 | 10:15 | Fine | 61.7 | 60.9 | 59.8 |
| 19-Jan-19 | 13:20 | Sunny | 72.9 | 73.6 | 73.2 |
| 25-Jan-19 | 14:15 | Sunny | 70.2 | 71.4 | 70.5 |
| 30-Jan-18 | 10:25 | Cloudy | 82.2 | 81.7 | 82.6 |
| | | | | Average | 66.9 |
| | | | | Min | 52.5 |
| | | | | Max | 82.6 |



Central Kowloon Route - Kai Tak West (Contract No. HY/2014/07)



Date: February 2019 Appendix G

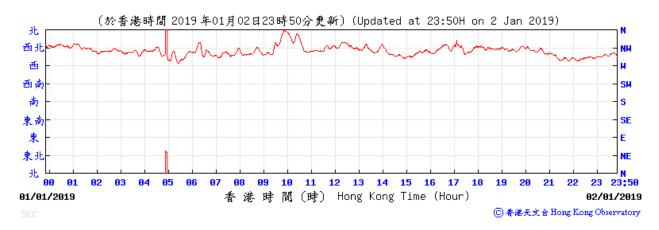


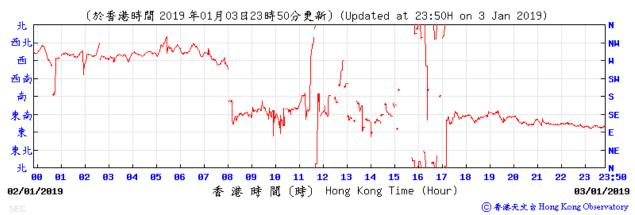
Central Kowloon Route - Kai Tak West (Contract No. HY/2014/07)

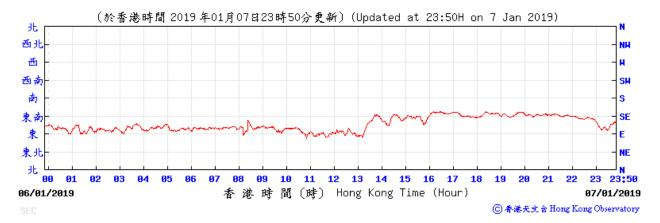


Date: February 2019 Appendix G

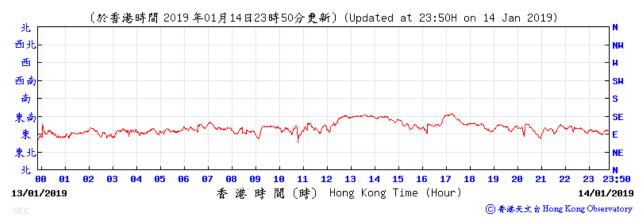
Data of Wind Direction Extracted from Kai Tak Wind Station of the Hong Kong Observatory



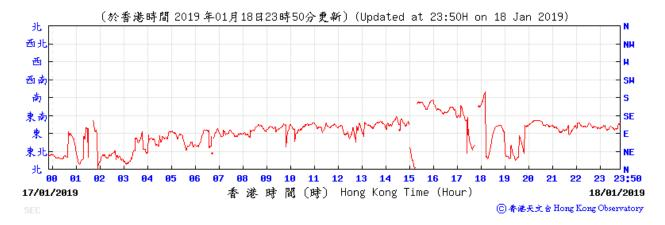




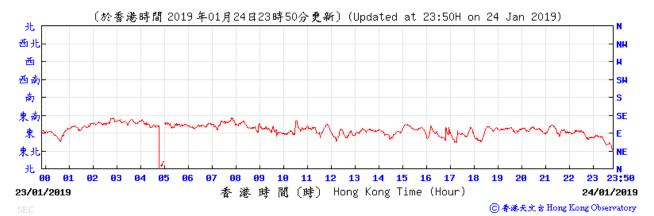


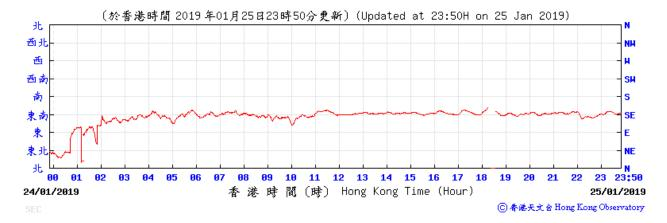


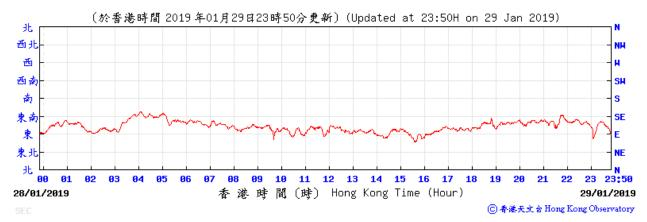


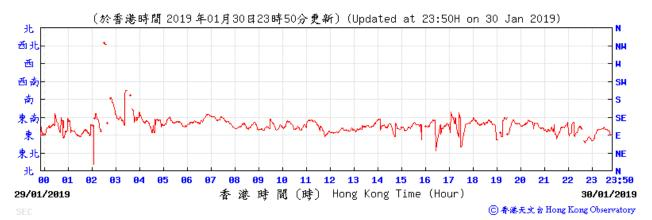












Data of Wind Speed Extracted from Kai Tak Wind Station of the Hong Kong Observatory



